## CME Group

## **Daily Livestock Report**

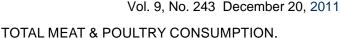
USDA's December forecasts indicate another sharp drop in U.S. domestic meat and poultry consumption is coming in 2012. That should come as no surprise to industry observers but the cumulative reductions of the past few years are rather shocking in historical context. The top chart at right shows total U.S. meat and poultry per capita consumption on a boneless equivalent (BE) basis from 1960 through 2011 with the 2012 observation representing the boneless equivalent of USDA's December WASDE forecasts of retail weight consumption. We use boneless equivalent here because it best represents the amount actually consumed by people after allowing for pet food usage (a major contributor to the difference between carcass and retail weight) and wastage such as bones and skin, the latter being an important factor for chicken.

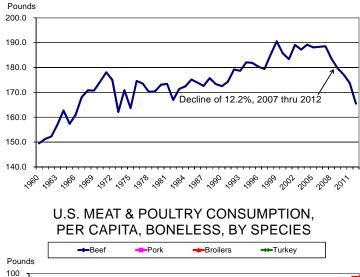
These data indicate that the average American will consume 12.2% less meat and poultry in 2012 that they did in 2007. Note that the high for BE consumption was in 1999 at just over 190 pounds per person. After a 7-pound decline through 2001 due to reductions in domestic consumption of all three major species primarily driven by growing exports — total consumption stabilized from 2002 through 2007 at very near 189 pounds. Then came 2008 and the beginning of this precipitous drop.

The bottom chart shows the same data for each of the four major species with the vertical black line marking 2007. Note that that year marks the beginning of downtrends for all species, including chicken whose steady growth, before that point, had been practically bullet-proof. Even pork consumption, which had been quite steady since the early 1980s began to fall in 2008 and the downtrend for beef consumption accelerated.

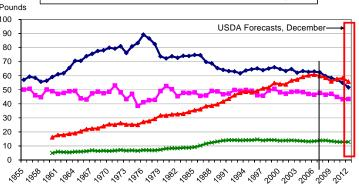
There are a number of reasons for the change. Among them are:

- Growing exports. This is especially true for pork which saw exports jump by more then 40% in 2008 and will set another record this year. Beef exports also grew as they recovered from the 2003 BSE discovery. Larger exports meant lower domestic "availability" and thus lower consumption. This began to be a real factor when production increases were limited by the next factor . . .
- Higher costs. It is no coincidence that the rapid growth of cornbased ethanol production coincides with the downtrend in U.S. meat and poultry consumption. The first major diversions of corn to ethanol drove feed costs higher and producers of all species saw floods of red ink. Some reduced output. Others were forced out of business thus further reducing market supplies. Domestic availability was reduced in order to push prices high enough to cover the new level of costs. It was a classic economic response to a heretofore outside shock. Exploding oil prices added fuel to the fire (pun fully intended) by making ethanol, and thus corn as a fuel feedstock, even more valuable.
- The fruition of 30-40 years of government policy. This doesn't get a lot of talk but, to us, it is the elephant in the room. If the





PER CAPITA. BONELESS EQUIVALENT



federal government and its agencies decide to wage war on a product and continue that war for long enough, it will eventually have an impact. And the feds have indeed waged war on meat protein consumption for many years. Add in the efforts of a large number of non-governmental agencies that oppose meat consumption for reasons ranging from the environment to animal rights to social justice and one could conclude that it was amazing that consumption held up as long as it did.

**Will meat and poultry consumption turn around?** We concur with USDA that they will not, at least in the short run. The drop to 165.5 pounds in 2012 will be driven by lower beef and chicken supplies. The latter of those may level off in 2013 but beef output will almost certainly decline again with the total very likely falling below the 162.9 of 1973 and quite possibly reaching the 161 of '66.



The Daily Livestock Report is published by Steve Meyer and Len Steiner. To subscribe/unsubscribe visit www.dailylivestockreport.com.

Disclaimer: The Daily Livestock Report is intended solely for information purposes and is not to be construed, under any circumstances, by implication or otherwise, as an offer to sell or a solicitation to buy or trade any commodities or securities whatsoever. Information is obtained from sources believed to be reliable, but is in no way guaranteed. No guarantee of any kind is implied or possible where projections of future conditions are attempted. Futures trading is not suitable for all investors, and involves the risk of loss. Past results are no indication of future performance. Futures are a leveraged investment, and because only a percentage of a contract's value is require to trade, it is possible to lose more than the amount of money initially deposited for a futures position. Therefore, traders should only use funds that they can afford to lose without affecting their life-style. And only a portion of those funds should be devoted to any one trade because a trader cannot expect to profit on every trade.

CME Group is the trademark of CME Group, Inc. The Globe logo, Globex<sup>®</sup> and CME<sup>®</sup> are trademarks of Chicago Mercantile Exchange, Inc. CBOT<sup>®</sup> is the trademark of the Board of Trade of the City of Chicago. NYMEX, New York Mercantile Exchange, and ClearPort are trademarks of New York Mercantile Exchange. Inc. COMEX is a trademark of Commodity Exchange, Inc. Copyright © 2011 CME Group. All rights reserved.